

# **COMPONENTS**<sub>TM</sub>

#### **Features**

- · Brass construction
- · Durable KOHLER finishes resist corrosion and tarnishing
- · Pin lever handle

### **Codes/Applicable Standards**

Specified model meets or exceeds the following

· AS NZS 3718-2005

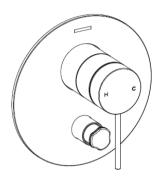
#### **Installation Notes**

Install this product according to the installation guide.

#### SHOWER OR BATH WITH DIVERTER THIN TRIM

- PIN LEVER HANDLE

21397T-4A



# **Specified Models**

SKU	Description	Color/Finish
21397T-4A	Components Shower or Bath with Diverter Thin Trim - Pin Lever Handle	CP: Polished Chrome, BN: Brushed Nickel, BL: Matte Black*

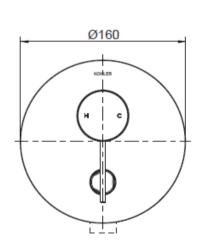
Note: For a full range of color finishes in your market please contact your local Kohler representative.

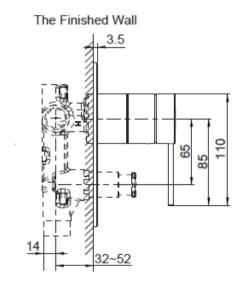
## **Required Accessories**

78980T-DR	Shower & Bath 40mm valve with diverter	CP: Polished Chrome, BN: Brushed Nickel, BL: Matte Black*
-----------	--	---

#### **Product Diagram**

Dimensions are approximate unit: mm





<sup>\*</sup>BL launch date to be announced, CP & BN available now